

2. To clarify doubts and technical issues

when you study and do written exercises
within the web Enjoying Spanish

Contents

1.	TO PRACTICE THE EXERCISE AS MANY TIMES YOU WAN.....	2
	Indications when you use it on a cellphone or tablet.	2
2.	INDICATIONS OF WRITTEN EXERCISES.....	9
	Indications when you use laptop or a computer for the platform	9
3.	TECHNICAL ISSUES WITH IPHONE OR TABLET.....	12


1. TO PRACTICE THE EXERCISE AS MANY TIMES YOU WANT


Indications when you use it on a cellphone or tablet.


*In every written exercises sections if you write something wrong or want to practice, you will have to make a **refresh** every time you want to make the same exercise.


Unidad 1 Tema 2 Menu


Escribe el sustantivo que represente la imagen.
Write the noun that represents the picture.

1. 

2. 

3. 


4. 


 SUBMIT


1.1 Follow the instructions and when you finish click in **SUBMIT**


Unidad 1 Tema 2 Menu

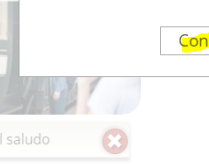
Escribe el sustantivo que represente la imagen.
Write the noun that represents the picture.


1. 





2. 




3. 

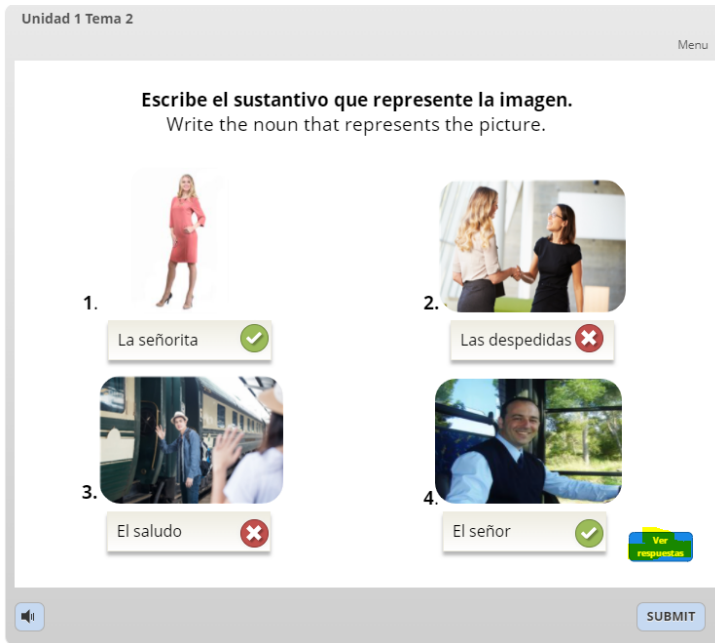


4. 

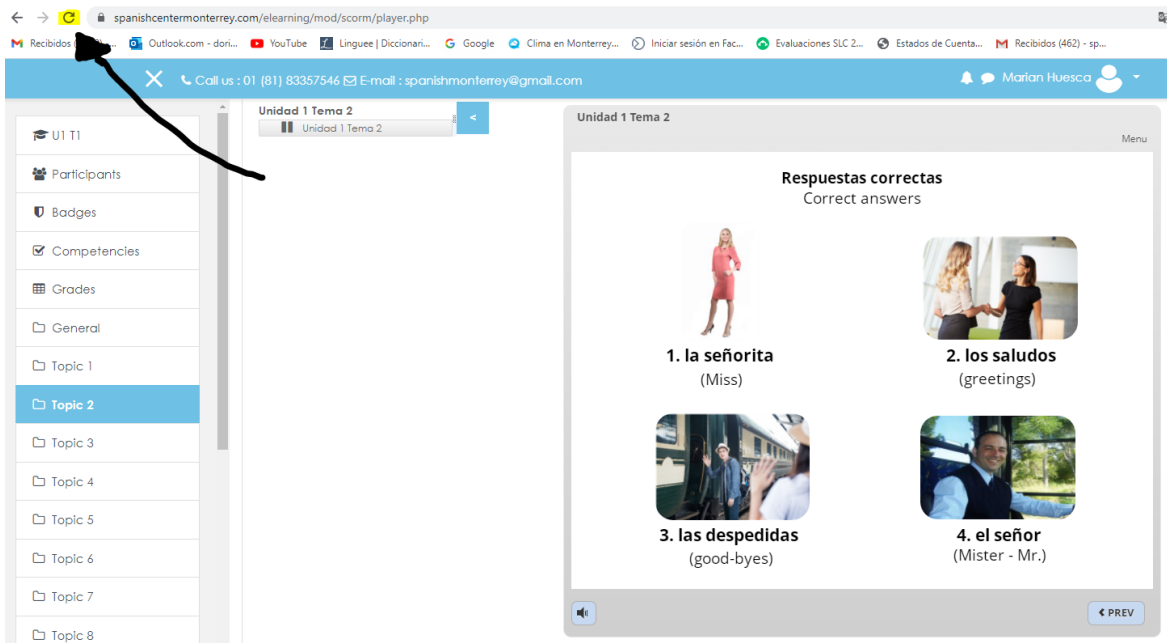


 SUBMIT

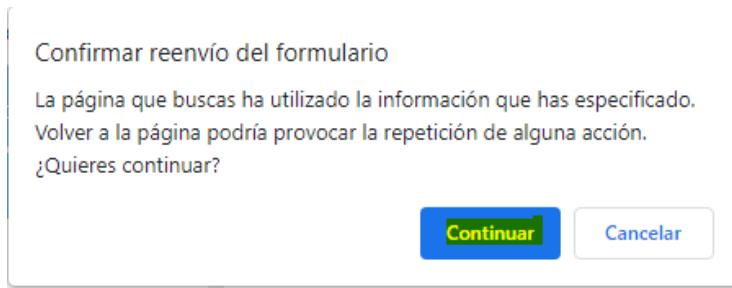
1.2 Either you got it wrong or right, click in **Continue**



1.3 Click in see answers.




1.4 Now that you see the correct answers you must click in the half circle it's underline with yellow and point it out with an arrow to make the refresh. Your previews answers will be deleted and now you can star again.



1.5 In case when you click on refresh and a dialog box shows, click in **Continue**.



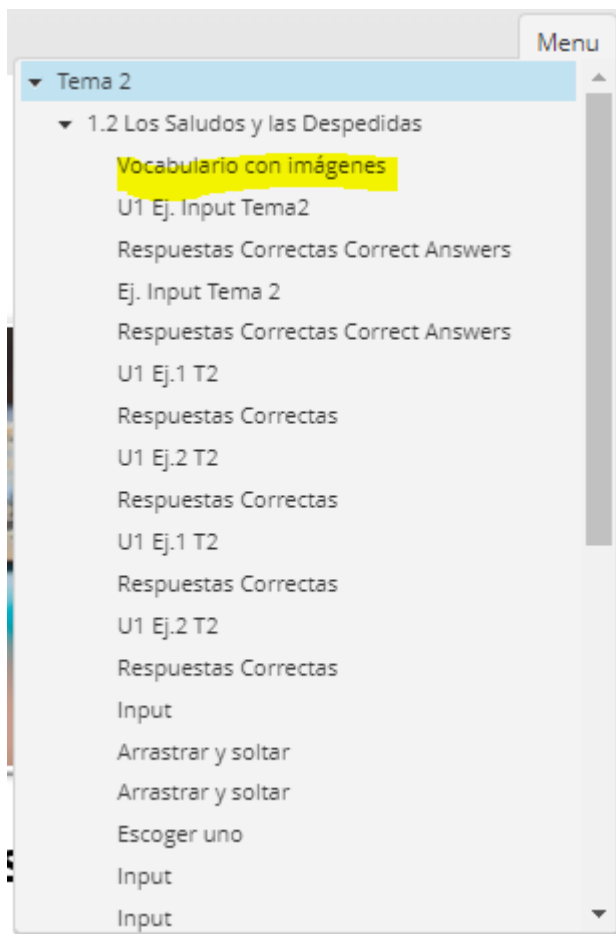
1.6 As you can see it will bring you back to the beginning.



1.2 Los Saludos y las Despedidas



1.7 Also, you can access the menu directly from **Menu** the underline in yellow that is in the picture.



1.8 Depending on the topic you where or want to be, click on it.

In this case I click on Vocabulary with images.

Vocabulario



Ejercicio Auditivo



Ejercicio escrito



◀ PREV

1.9 I'm about to begin again.

Vocabulario con imágenes en 3 partes

**Práctica de vocabulario
y ejercicios con imágenes**

Parte 1

Parte 2

Parte 3

**Lista de vocabulario
escrito y auditivo**



◀ PREV







2. INDICATIONS OF WRITTEN EXERCISES


Indications when you use laptop or a computer for the platform

When you write the answers in the written exercises you must NOT pass a space after you wrote the answer and continuing with the following answers because if you pass a space after writing a word, this word will be automatically wrong when you click in submit.

Unidad 1 Tema 8 Menu

Escribe el sustantivo que represente la imagen.
Write the noun that represents the picture.

1.  el maestro	2.  el cocinero	3.  el doctor
4.  el estudiante	5.  el psicólogo	6.  el mesero



 SUBMIT



Activar Windows



2.1 Complete the exercise and **DO not** leave a space after writing your answer.



Escribe el sustantivo que represente la imagen.

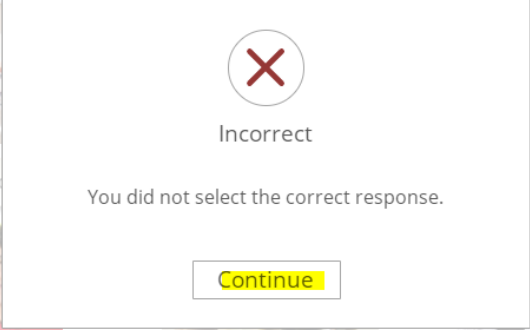
Write the noun that represents the picture.


1.  


4.  

5.  

6.  







Activar Windows

2.2 Click in **Continue**

Escribe el sustantivo que represente la imagen.

Write the noun that represents the picture.



el maestro




el cocinero



el doctor



el estudiante



el psicólogo



el mesero



[Ver respuestas](#)



[SUBMIT](#)

Activar Windows

2.3 As you can see the answers are correct except the number 1 and two because I left a space after writing "El maestro" and "El cocinero" instead of "El maestro" and "El cocinero"

3. TECHNICAL ISSUES WITH IPHONE OR TABLET

VIDEOS

Tutorials when you want to use a cellphone and tablet - space blank

<https://youtu.be/PWFIA0stefA>

Tutorials when you want to use a cellphone and tablet - Keyword

<https://youtu.be/QCEaU0-J-EE>